

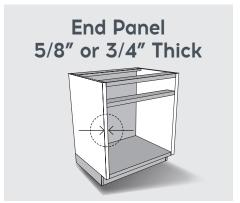


Ordering Guidelines

You have these conditions:



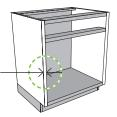




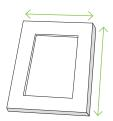


Determine your door & drawer front sizes:

- **1.** Download our helpful form to record your information the same way our website will ask for it. Measurement Form
- 2. Measure your end panel thickness. It will be 5/8" (0.625") or 3/4" (0.75").



- **3.** Measure your existing doors and drawer fronts to the closest 1/16" (O.O625"). Measure width first, then height.
 - Write the dimensions and quantities you need on the measurement form.
- **4.** Double check that you haven't missed a part. The number of parts on the form should match the number of doors and drawers you need.



What to order:

- 1. We will provide the correct hinges based on your end panel thickness.
- 2. Order new doors and drawer fronts the same size as your current ones.

We're here to make it easy. Call: 844-MY-DIY-KIT | Support@KitchenMakeover.com

© 2023 KitchenMakeover.com 4.1